TRK-3 OMNIA

Auto Kerato-Refracto Tonometer

Optimise Clinical Workflow and Streamline Patient Care with the TRK-3 OMNIA



HTOPCON Healthcare

TRK-3 OMNIA

Easy to use, quick operation, patient friendly and stable measurement

Multifunctional 4 in 1

The TRK-3 OMNIA is a multifunctional 4-in-1 device that combines refractometer, keratometer, tonometer and pachymeter into one instrument. WIth The capability to capture all measurements in a single test is a bonus for your staff and patients and eliminates the need for patients to move between multiple devices.

Easy measurement

Simply touch the patient's pupil on the control screen to begin automatic measurement. From alignment to mode switching, all measurements can be completed quickly with just one touch, making the process speedy and efficient.

OVERVIEW



4 in 1 Functionality



Stable Measurement by Rotary Prism Technology



Measurement

Fully Automated Touchscreen Control Panel



Patient Friendly


Connectivity Options



Space-saving Compact Design

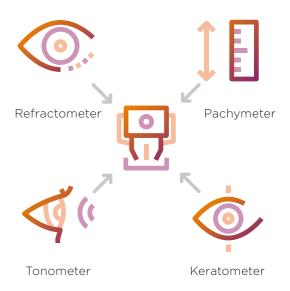






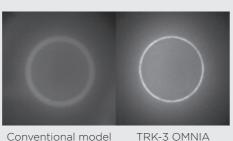


TRK-3 OMNIA



NEW SLD light source

The TRK-3 OMNIA uses a new measurement light source for the refractometer, providing consistent capture success than the conventional model. Clear refraction light can now be obtained even when there is turbidity in the intermediate transmitting body, improving the success rate of measurements.* *Confirmed with model eyes

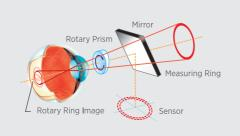


Corneal thickness measurement

There are studies which shows the positive correlation of CCT and IOP^{1,2}. The TRK-3 OMNIA provides the option of IOP values compensated for the central corneal thickness (CCT). The integrated formula for IOP compensation can be customised in settings.

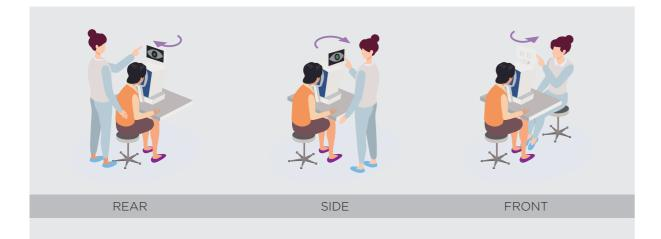
Patented rotary prism measuring system

With Topcon's Rotary Prism Technology, the TRK-3 OMNIA provides stable measurement. The unique, eccentric rotation of the measurement ring is designed to reduce any artifact from the fundus.



Space-saving, flexible layout

As a multifunctional device, It can replace two units (refractometer and tonometer) in the space of one. The control panel can rotate to suit the layout of the examination room, making it easy to install in a variety of configurations. It's designed to meet the needs of patients who require support for eye opening or positioning, allowing measurements to be taken from the side or rear of the patient.





Correction value according to corneal thickness of 545µm⁽¹⁾

Corneal Thickness(µm)	Correction Value
405	7
425	6
445	5
465	4
485	3
505	2
525	1
545	0
565	-1
585	-2
605	-3
625	-4
645	-5
665	-6
685	-7
705	-8

1. L. Herndon, "Rethinking pachymetry and intraocular pressure", Rev.

Ophthalmol., 2002, July; Vol.9, 7, pp.88-90

2. S. Suzuki, et al., "Corneal thickness in an ophthalmologically normal Japanese population", Ophthalmology, 2005, Aug; Vol.112, 8, pp.1327-36

MAXIMISE YOUR CLINICAL WORKFLOW

The TRK-3's **large touchscreen panel** supports quick and easy operation. The user interface has been redesigned and optimised to simplify the information provided on the screen, helping to maximise your clinical workflow.



Auto-cut printer

Equipped with an auto-cut printer that makes it easy to remove the printed report.




Multiple connectivity options

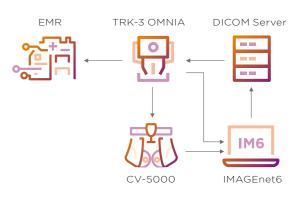
Examination data measured by the TRK-3 OMNIA can be outputted to CV-5000 and IMAGEnet6 via share folder. By connecting to a DICOM server, it is also possible to receive DICOM worklists, making it compatible with a variety of network environments.



Printed report

The TRK-3 OMNIA prints comprehensive measurement data.





TRK-3 OMNIA Specifications

REF measurement

Measurement range	Spherical refractive power: -25D to +22D (display value resolution: 0.12D or 0.25D) Astigmatic refractive power: OD to ± 10D (display value resolution: 0.12D or 0.25D) Direction of astigmatic axis: 0° to 180° (display value resolution : 1° or 5°) (where spherical refractive power + astigmatic refractive power ≤ +22D, or spherical refractive power + astigmatic refractive power ≥ -25D) The dioptric powers are indicated with reference wavelength λd = 587.56nm.
Measurable minimum pupil diameter	φ2.0mm
PD measuring range	20mm to 85mm (display value resolution: 1mm)
KRT measurement	
Measuring range	Corneal curvature radius: 5.00mm to 10.00mm (display value resolution: 0.01mm) Corneal refractive power: 67.50D to 33.75D (display value resolution: 0.12D or 0.25D) (where corneal refractive power = 1.3375) Direction of corneal principal meridian: 0° to 180° (display value resolution: 1° or 5°
Corneal diameter measurement	
Measuring range	2.00mm to 14.00 mm (display value resolution: 0.25mm)
Intraocular pressure measurement	
Measuring range	7mmHg to 60mmHg (display value resolution: 1mmHg) (average value resolution: 1mmHg or 0.1mmHg)
Measuring mode	7mmHg to 30mmHg or 30mmHg to 60mmHg (selectable range)

Corneal thickness measurement

Measuring range	0.400mm to 0.730mm (display value resolution: 0.001mm)
-----------------	--

other specifications	
	Source voltage: 100-240V AC
Electric rating	Frequency: 50-60Hz
	Power input: 80VA
Dimensions and weight	Dimensions : 332-422mm (W) x 569-658mm (D) x 504-760mm (H)
	Weight: 23.2kg

IMPORTANT In order to obtain the best results with this instrument, please be sure to review all user instructions prior to operation ot all products, services, or offers are available in all markets. Contact your local distributor for country-specific information and availability

TOPCON HEALTHCARE SOLUTIONS EMEA OY TOPCON SCANDINAVIA Saaristonkatu 9, 90100 Oulu, FINLAND Phone: +358-20-734-8190 E-mail: thsemea.sales@topcon.com www.topconhealthcare.eu

C IBP TOPCON EUROPE MEDICAL B.V. Essebaan 11, 2908 LJ Capelle a/d IJssel P.O. Box 145, 2900 AC Capelle a/d IJssel THE NETHERLANDS Phone: +31 -(0)10-4585047 Fax: +31 -(0)10-4585045 E-mail: medical@topcon.com www.topconhealthcare.eu

TOPCON DANMARK Praestemarksvej 25, 4000 Roskilde DANMARK Phone: +45-46-327500 Fax: +45-46-327555 E-mail: info.todk@topcon.com www.topconhealthcare.eu/dk_DK

CON CORPORATION



Neongatan 2, P.O.Box 25, 43151 Mölndal SWEDEN Phone: +46-(0)31-7109200 Fax: +46-(0)31-7109249 E-mail: info.hcs.se@topcon.com www.topconhealthcare.eu/sv_SE

TOPCON ESPAÑA OPCON ESPANA Oficina Principal en España Frederic Mompou, 4, 08960 Sant Just Desvern, Barcelona, SPAIN Phone: +34-93-4734057 Fax: +34-93-4733932 E-mail: medica@topcon.com www.topconhealthcare.eu/es_ES

TOPCON ITALY Vale dell' Industria 60, 20037 Paderno Dugnano, (MI) ITALY Phone: +39-02-9186671 Fax: +39-02-91081091 E-mail: info@topcon.com www.topconhealthcare.eu/it_IT

TOPCON FRANCE MEDICAL 1 rue des Vergers, Parc Swen, Bâtiment 2, 69760 Limonest, FRANCE Phone: +33-(0)4-37 58 19 40 Fax: +33-(0)4-72 23 86 60

E-mail: topconfrance@topcon.com www.topconhealthcare.eu/fr_FR TOPCON DEUTSCHLAND MEDICAL Hanns-Martin-Schleyer Strasse 41, D-47877 Willich, GERMANY Phone: (+49)2154-885-0 Fax: (+49)2154-885-177 E-mail: info@topcon-medical.de

www.topconhealthcare.eu/de DE

TOPCON POLSKA SP. Z. O. O. ul. Warszawska 23, 42-470 Siewierz POLAND Phone: +48-(0)32-670-50-45 Fax: +48-(0)32-671-34-05 E-mail: info.tpl@topcon.com www.topconhealthcare.eu/pl_PL

TOPCON GREAT BRITAIN MEDICAL

CE₀₁₂₃

Topcon House, Kennet Side, Bone Lane, Newbury, Berkshire RGI4 5PX UNITED KINGDOM Phone: +44-(0)1635-551120 Fax: +44-(0)1635-551170 E-mail: medical.tgbm@topcon.com www.topconhealthcare.eu/en_UK

TOPCON IRELAND MEDICAL Unit 292, Block G, Blanchardstown, Corporate Park 2 Ballycoolin Dublin 15, D15 DX58, IRELAND Phone: +353-12233280 E-mail: medical.ie@topcon.com www.topconhealthcare.eu/en_IE



TOPCON CORPORATION

75-1 Hasunuma-cho, Itabashi-ku, Tokyo 174-8580, JAPAN. Phone: +81-(0)3-3558-2522/2502 Fax: +81-(0)3-3965-6898 www.topconhealthcare.jp





