# **Ophthalmic unit** IS-1 Series





### **IS-1 SERIES**

The IS-1 series is Topcon's own development and production, and is the top of the range of ophthalmic units that Topcon has to offer. The IS-1 series distinguishes itself through quality, design, configuration variety and colour options, and therefore the high class solution for your modern practice environment.

#### IS-1

The developed ophthalmic unit IS-1 offers you a wide range of options to create a unit that full fill's all your needs on refraction, slit lamps and other instruments. The rotatable sliding table top accommodates up to two instruments and is available, as standard with elevation, to make both the practitioner and patient more comfortable. The touch screen control panel allows the user to control all movements such as chair and tabletop, dimming the room light and operating the near vision LED light. The IS-1 is available in both right and left versions as well as a wheelchair accessibility version. Not less than 10 colour combinations to choose from.

#### IS-1D

The IS-1D is especially designed to accommodate three instruments on a rotating table top which comes as standard with two electro-brakes controlled by a footswitch. Similar to IS-1 the tabletop can be elevated. Curtain control is standard with the IS-1D.

The IS-1D is available in right and left versions as well as a wheelchair option. The cable management system enables clean installation of all instruments. You can choose a single trial lens drawer or a three drawers version which can optionally accommodate the power supply of the Topcon CV-5000 phoropter system. The dedicated pc-desk will complete the setup for all your needs.



- » Two instrument rotatable sliding tabletop
- » Standard tabletop elevation
- » Touch screen control panel
- » Integrated cable management system
- » Small footprint
- » Right & left version available
- » Right & left wheelchair access version available
- » Various options such as LED reading light & curtain control
- » 10 colour combinations
- » Cedar and Maple wood finishes
- » Pc desk option
- » Electro-brake for locking the tabletop (optional)
- » Halogen up-light dimmable room illumination

- » Three instrument rotatable tabletop
- » Touch screen control panel
- » Small footprint
- » Right & left versions available
- » Powered elevation of table top

### **IS-1 SERIES**

- » Standard electro-brake for locking the tabletop
- » Integrated cable management system
- » Right & left wheelchair access version available
- » Standard curtain control

### **IS-1 SERIES**

#### IS-1P

Ophthalmology needs differ, and with this in mind Topcon has developed the IS-1P parallel unit. This unit is supplied with a powered linear sliding tabletop to accommodate two instruments. The VT-1L linear automated phoropter arm is synchronised with the elevation movement of the tabletop. The optional monitor support allows installation of a TFT monitor for user convenience. The IS-1P can also be supplied with an optional large desk to meets the requirements of a busy ophthalmic practice.

#### The IS-1, IS-1D and IS-1P can be supplied with optional furniture in the same colour setting as the ophthalmic unit.

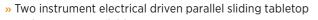
#### **Trial lens drawer**

The trial lens drawer consists of a single drawer which can be placed beside the unit or next to the chair. At the same time it is a storage platform for the IS-1 series touch screen control panel. The perfect solution to accommodate your trial lens set.



#### IS-1 / IS-1D PC-Desk

The pc-desk fits seamlessly to the IS-1 and IS-1D unit. The desk support is a ventilated storage compartment for the pc.



- » Right version available
- » Touch screen control panel
- » Automated linear phoropter arm VT-1L
- » Powered elevation of table top
- » Synchronized elevation of phoropter arm with tabletop
- » Integrated cable management system
- » Wheelchair accessibility (right version)
- » Various options such as monitor support & curtain control
- » Large IS-1P pc-desk
- » OC-14 fully reclinable ophthalmic chair available



### **IS-1 SERIES FURNITURE**





#### Power supply drawer

The power supply drawer consist of three drawers, and can optionally accommodate the power supply unit of the Topcon CV-5000 phoropter.




#### **IS-1P dedicated PC-desk**

The IS-1P pc desk is a large desk to fit exactly with the IS-1P unit. There are various setups possible, such as combinations of IS-1P drawers with trial lens drawer or with pc-storage compartment


### **IS-1 SERIES COLOURS**

#### IS-1 series colour choices

The whole IS-1 ophthalmic unit series can be composed out of no less than 10 colour combinations. The basic colour of the unit, pole and tabletop can be modern white or dark grey.



Five colours are available for the finishing set of the unit, the trial lens drawer, the power supply drawer, pc-compartment and the IS-1P drawers. Among these options there are two wood finishing's available.



#### **Colour combinations**

The variety of colour combinations for the IS-1 series gives you the opportunity to fit this unit in any modern optician shop or ophthalmic practice. The Cedar and Maple wood finishing gives the unit that luxuary appearance that gives your practice just that finishing touch.



Colour images may vary from original

### **IS-1 SERIES COLOURS**

### **IS-1 SERIES STANDARD ACCESSORIES**

#### Touch screen control panel


The IS-1 series touch screen is a satellite panel which can be placed on any flat surface of your choice. It controls various functions.

- » Chair / tabletop motion
- » Up-light & room illumination
- » Reading LED light
- » Auxiliary control
- » Linear VT-1L phoropter arm
- » Curtain control
- » Statistics
- » Settings menu

Safety-stop



Chair and table up/down motion. Reset chair and table.





VT-1L phoropter control, up/down movement of the VT-1L phoropter arm.







#### Room illumination

The dimmable halogen up-lighter illuminates the room indirectly and can be dimmed by the touch screen control panel.

#### Chinrest support

The IS-1 and IS-1P tabletop is equipped with a tabletop fixed chinrest support, but can be changed with an optional sliding chinrest support, in case you want to operate two instruments with the same chinrest.

#### Cable management

The cable management system keeps the IS-1 series design smooth and contemporary. All cables of instruments installed can invisibly be guided through the tabletop cable management system.

are also available as wheelchair accessible ophthalmic stand in both right and left versions. The IS-1P is available in a right wheelchair accessible version. The small footprint of the standalone ophthalmic unit allows the user to easy position any wheelchair type for patients comfort during the examination.



## WHEELCHAIR ACCESSIBILITY

### **IS-1 SERIES OPTIONAL ACCESSORIES**

### **IS-1P OPTIONAL PHOROPTER ARM**



#### LED near vision lamp

The adjustable LED reading lamp provides crisp white illumination which supports reading examinations.

#### VT-80 Phoropter arm

The VT-80 phoropter arm enables mounting of most available phoropter heads. The mechanical lock ensures fixed positioning of the phoropter in front of the patient.

#### Potentiometer

The optional potentiometer based on the tabletop can be used for regulating illumination dimming of any instrument which does not have illumination dimming on board.



#### **Projector support**

The dedicated IS-1 series projector support allows mounting



VT-81 Phoropter arm

#### VT-1L Powered linear phoropter arm

The VT-1L is a linear phoropter arm which is specially designed to accommodate the CV-5000 computerized phoropter. The cable management kit provides a clean installation. The automatic movement of the VT-1L is controlled by using the touch screen control panel.



of Topcon chart projectors.

#### Monitor support

The dedicated IS-1 series monitor support allows the user to mount a TFT screen for user convenience.





## Up/down movement with the tabletop elevation.



The VT-81 phoropter arm is provided with a handle for easy manoeuvring of the phoropter. A spring loaded counter balance ensures positioning of the phoropter.



For VT-1L an electrical up/down movement is available which can be controlled by the touch screen control panel. This up/down movement can be synchronised

### **IS-1 SERIES OPHTHALMIC CHAIR**

## **IS-1 SERIES CHAIR ACCESSORIES**

#### **OC-10**

The OC-10 patient chair is designed to provide a comfortable seat for patients during examination. The standard arm rests are foldable and the chair can rotate by 120°. An optional footrest is available to enhance patient's comfort. The up-down stroke of the chair has increased in order to allow easy access and usage for patients.

OC-12 The OC-12 is similar to OC-10 without armrest.

#### OC-14

The OC-14 patient chair comes with all options, such as full leather-look upholstery, reclinable armrest, horizontal seat displacement and a large footrest.



The leather look of the fabric and the double stitching in opposing colours makes the appearance of the ophthalmic OC chairs modern and professional. The armrests are made of aluminium and provide support for the patient. To complement the basic colours of the IS-1 series the OC-10 /12 and 14 are available in black and white.





Double stitching in opposing colour

Leather look

#### OC-10 / 12 / 14 Optional accessories





Footrest for OC-10 /12

OC-14

#### Forward / Backward replacement system for OC-10/12/14

The optional Forward / Backward replacement system for the ophthalmic chair allows the user to move the chair back and forward with a stroke of 160mm. This automated movement can be operated individually through the IS-1 touch screen control panel but is also synchronized with the automated movement of the VT-1L phoropter arm and the elevation of the tabletop. With one press on the button of the control panel all positions are reset .





Aluminium luxury armrest

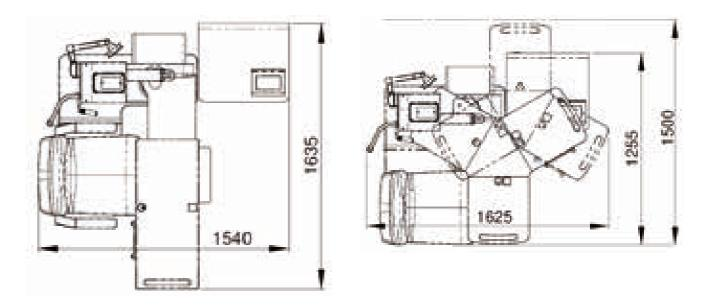
OC-10 / 12 Baseplate without wheels, also available with wheels Baseplate without wheels

### **IS-1 SERIES SPECIFICATIONS**

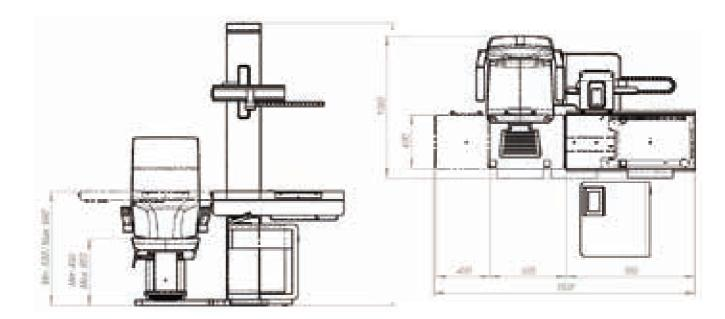
### OC specifications

	OC-10		OC-12	OC-14	
Reclining (Full)		No		Yes	
Rotation		120°		76°	
Foldable armrests	Yes		No	Yes	
Horizontal seat displacement		optional		standard	
Seat: max. / min. height in mm		465-636		490-660	
Footrest		optional		standard	
Base plate			possible		
Base plate with wheels		possible		not possible	
Maximum load			175 Kg		
Net weight	39 Kg		37Kg	54 Kg	
Max. power consumption		450W		700W	
Power			230 V AC/50-60 Hz		
Electrical classification	Class I, Type B				

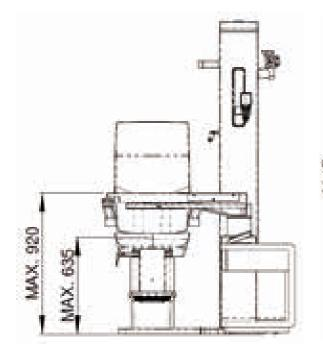
### IS-1 footprint

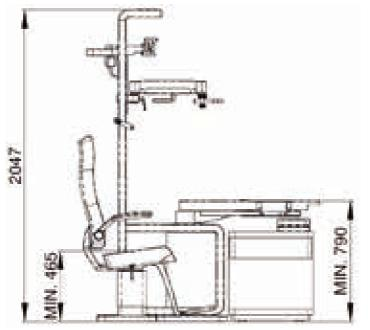


#### **IS-1P dimensions**



#### IS-1 & IS-1D dimensions





### **IS-1 SERIES SPECIFICATIONS**

#### IS-1D footprint

#### **IS-1P footprint**

#### **Specifications**

	IS-1	IS-1D	IS-1P			
Tabletop	2 instruments	3 instruments	2 instruments			
Maximum load on tabletop		40 Kg				
Touch screen control panel	Yes					
Power on tabletop	0-12V / 5A or 15V / 5A					
Power near vision lamp	3W LED					
Power of Room illumination	0-240V / Max. 100W					
Safety stop	Yes					
Minimum installation dimensions	1540 x 1635 mm	1625 x 1500 mm	1540 x 1935 mm			
Stroke elevated tabletop	7	790 – 920 mm	830 x 960 mm			
Dimensions trial lens drawer	560(w) x 483(d) x 590(h) mm					
Inside dimension trial lens drawer	460(w) x 350(d) x 70(h) mm					
Dimensions PC-desk IS-1/1D	1400(w) x 600(d) x 740(h) mm					
Dimensions PC -desk IS-1P	1800(w) x 845/600(d) x 740(h) mm					
Total power supply	220-240V / 50-60 Hz					
Maximum power consumption	1.000 W					
Free of potential contacts	Max 240 V / 5A					
Electrical classification	Class I, Type B					
Electric protection degree	IP21					
Electronic soft start system	Yes					
Net weight	192 Kg	196 Kg	195 Kg			



IMPORTANT

Subject to change in design and/or specifications without advanced notice. In order to obtain the best results with this instrument, please be sure to review all user instructions prior to operation.

Topcon Europe Medical B.V. Essebaan 11; 2908 LJ Capelle a/d IJssel; P.O. Box 145; 2900 AC Capelle a/d IJssel; The Netherlands Phone: +31-(0)10-4585077; Fax: +31-(0)10-4585045 E-mail: medical@topcon.eu; www.topcon-medical.eu

Topcon Danmark Praestemarksvej 25; 4000 Roskilde, Danmark Phone: +45-46-327500; Fax: +45-46-327555 E-mail: info@topcon.dk www.topcon.dk

 Topcon Scandinavia A.B.

 Neongatan 2; P.O. Box 25; 43151 Mölndal, Sweden

 Phone: +46-(0)31-7109200; Fax: +46-(0)31-7109249

 E-mail: medical@topcon.se; www.topcon.se

Topcon España S.A. HEAD OFFICE; Frederic Mompou, 4; 08960 Sant Just Desvern; Barcelona, Spain Phone: +34-93-4734057; Fax: +34-93-4733932 E-mail: medica@topcon.es; www.topcon.es

Topcon Italy Viale dell' Industria 60; 20037 Paderno Dugnano, (MI) Italy Phone: +39-02-9186671; Fax: +39-02-91081091 E-mail: info@topcon.it; www.topcon.it

Topcon France BAT A1; 3 route de la révolte, 93206 Saint Denis Cedex Phone: +33-(0)1-49212323; Fax: +33-(0)1-49212324 E-mail: topcon@topcon.fr; www.topcon-medical.fr Topcon Deutschland GmbH Hanns-Martin-Schleyer Strasse 41; D-47877 Willich, Germany Phone: (+9) 2154-885-0; Fax: (+49) 2154-885-177 E-mail: info@topcon-medical.de; www.topcon-medical.de

Topcon Polska Sp. z o.o. ul. Warszawska 23; 42-470 Siewierz; Poland Phone: +48-(0)32-670-50-45; Fax: +48-(0)32-671-34-05 www.topcon-polska.pl

Topcon (Great Britain) Ltd.

Topcon House; Kennet Side; Bone Lane; Newbury Berkshire RG14 5PX; United Kingdom Phone: +44-(0)1635-551120; Fax: +44-(0)1635-551170 E-mail: medical@topcon.co.uk, www.topcon.co.uk Topcon Ireland Unit 276, Blanchardstown; Corporate Park 2 Ballycoolin; Dublin 15, Ireland Phone: +353-18975900; Fax: +353-18293915 E-mail: medical@topcon.ie; www.topcon.ie



#### TOPCON EUROPE MEDICAL B.V.

Phone: +31-(0)10-4585077, Fax: +31-(0)10-4585045, E-mail: medical@topcon.eu, www.topcon-medical.eu